

Safety device (with dust filter): ESF-3

Type ESF-3 for protection of Tapping Points and Distribution Lines

The safety device ESF-3 according to DIN EN ISO 5175-1:

- avoids dangerous gas mixtures by a gas non-return valve (NV)
- stops flashback through flame arrestor (FA)
- a dust filter protects the gas non-return valve against contamination
- every safety device is 100% tested
- all metal components in brass 2.0401 / spring 1.4310

Safety elements of the IBEDA Safety Device ESF-3:

- Gas non-return valve
- FΑ Flame arrestor

Additional features:

DF **Dust filter**



Maintenance:

The safety devices are to be tested by a qualified and authorised person at regular intervals according to country specific regulations. The safety device is to be tested for gas tightness, gas flow and gas return at least once a year.

We would be pleased to offer you the flashback arrestor testing unit model PVGD.

It is not allowed to open the safety devices.

Technical Data:												
Gas types:	Acetylene (A)	Hydrogen Industrial gas	(H) (C)	Natural Gas (Methane) Propane	(M) (P)	Oxygen	(O)	Compressed Air	(D)			
Working pressure:	0,15 MPa 1,5 bar	0,30 MPa 3,0 bar		0,40 MPa 4,0 bar		2,0 MPa 20,0 bar						
Cracking pressure:	4 to 6 mbar position-independent											
Gas temperature:	-20°C up to +70°C (Oxygen -20°C up to +50°C)											
Ambient temperature:	-20°C up to +70°C											
Threads: EN 560, ISO / TR 28821	G1/2RH F ³⁾ G3/4RH F ³⁾ G1RH F ³⁾											
Measure and weight:	diameter	r:	length:				weight:					
G1/2RH F:	54,5 mr	132,5 mm				ca. 1380 g						
G3/4RH F:	54,5 mr	132,5 mm				ca. 1330 g						
G1 RH F:	54,5 mr	132,5 mm				ca. 1255 g						
Applications:												
Process:	welding	cutting				heating						
	up to 30 n	> 700 mm				> 100 mm						

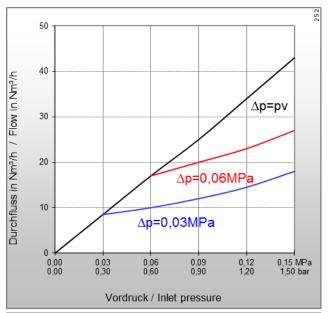
Other materials, surface finishing, gas types and additional connections available on request.

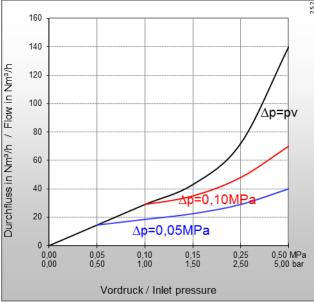
The flashback arrestor meets the test criteria of the Australian standard AS4603:1999

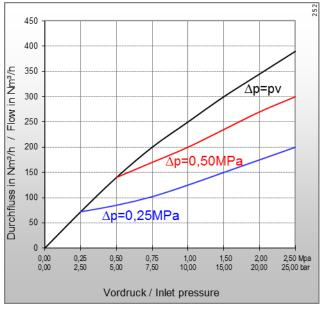


³⁾ F = Female, M = Male









Type: ESF-3

Flow rates [air]:

pv = Primary pressure

ph = Secondary pressure

 Δp = Primary pressure minus Secondary pressure

Conversion Factors:

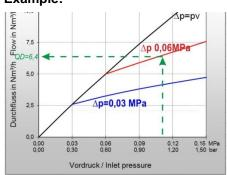
0,1 MPa = 1 bar = 100 kpa = 14,504 psi

 $1 \text{ m}^3/\text{h} = 35,31 \text{ cu ft/h}$

	Α	Н	Р	М	М	0	Е	L
QG ►	C ₂ H ₂	H_2	C_3H_8	CH ₄ +C	CH ₄	O_2	C_2H_4	C_3H_6
F	1,2	3,8*	0,90	1,25	1,4	0,95	1,02	0,92

* Conversion factor 2.5 for devices comprising a flame arrestor The conversion factor for free flow is 3.8. (Reference: BAM report 220, D. Lietze)

Example:



 $QG = QD \times F$

QG \blacktriangleright A = 6,4 x 1,2 = 7,68 m³/h C₂H₂

QG = flow / gas type

F = conversion factor

QD = flow / air

Certification/ Technical Standards/ Rules

TRBS German Technical rules for operation safety, DVS German Association for Welding, Cutting and Allied Processes, DGUV German Employer's liability insurance association rules and regulations.

Standards/ Approvals

Company certified according to ISO 9001:2015 and ISO 14001:2015,

CE-marking according to: Pressure Equipment Directive 2014/68/EU

(Subject to change without notice)

